



airFiber NxN

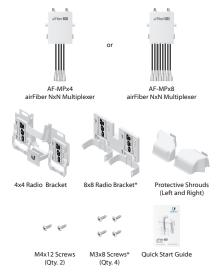
Scalable airFiber® MIMO Multiplexer Models: AF-MPx4, AF-MPx8

QUICK START GUIDE

Introduction

Thank you for purchasing the Ubiquiti Networks® airFiber NxN MIMO Multiplexer. This Quick Start Guide is designed to guide you through installation and also includes warranty terms.

Package Contents



* Only included with the AF-MPx8.

TERMS OF USE: Ubiquiti radio devices must be professionally installed. Shielded Ethernet cable and earth grounding must be used as conditions of product warranty. TOUGHCable is designed for outdoor installations. It is the customer's responsibility to follow local country regulations, including operation within legal frequency channels, output power, and Dynamic Frequency Selction (DES) requirements.

airFiber X Compatibility

The airFiber NxN is designed for use with airFiber 5X radios, (model AF-5X) and 5 GHz airFiber X or RocketDish™ antennas.



Installation Requirements

- (2) airFiber 5X radios for AF-MPx4
- · (4) airFiber 5X radios for AF-MPx8
- · airFiber X or RocketDish antenna
- · Clear view of the sky for proper GPS operation
- Ground wires min. 10 AWG (5 mm²) and max. length:
 1 m. As a safety precaution, ground the airFiber radios to grounded masts, poles, towers, or grounding bars.
 - WARNING: Failure to properly ground your airFiber radio will void your warranty.
 - Note: For guidelines about grounding and lightning protection, follow your local electrical regulatory codes.
- Outdoor, shielded Category 6 (or above) cabling and shielded RJ-45 connectors are required for all wired Ethernet connections.

Hardware Overview

airFiber NxN Multiplexer



(AF-MPx8 Shown)

Chain 0 Connect the antenna RF +45° to this connector.

Chain 1 Connect the antenna RF -45° to this connector.

RF Cables Connect each RF Cable pair to the corresponding RF connection chain on each airFiber 5X radio. For example, connect cable A0 to Chain 0, and cable A1 to Chain 1.

Configure the airFiber 5X Radio

Note: The airFiber 5X radios must be running airOS®F v3.2.1 or newer. The latest firmware is available at: downloads.ubnt.com/airfiber

Each airFiber 5X radio must be preconfigured for use with the airFiber NxN before installing them at the site. Configuration details a variable in the airFiber X User Guide, available at: downloads.ubnt.com/airfiber

Enable airFiber NxN support on each radio:

- 1. Log into the airOS F Configuration Interface.
- 2. Click the Wireless tab.
- 3. Enter the additional Cable Loss value (dB):
 - a. 4.1 for the AF-MPx4, or
 - b. 7.2 for the AF-MPx8
- 4. For the NxN Radio setting, select Enable.

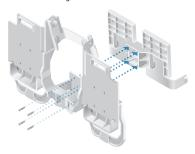


5. Click Change, and then click Apply.

Hardware Installation

The following installation shows the AF-MPx8. For the AF-MPx4 installation, only the mounting and connecting of two airFiber 5X radios apply.

1. (For AF-MPx8 only) Attach the 8x8 Radio Bracket to the 4x4 Radio Bracket using four M3x8 Screws.



2. Seat the *airFiber NxN Multiplexer* into the *4x4 Radio Bracket* either at (a) a 15° angle or (b) vertically:



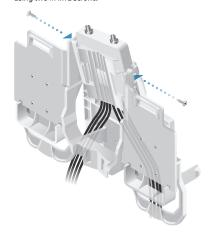
a. For most antenna models, the airFiber NxN Multiplexer should be installed at a 15° angle. Insert the airFiber NxN Multiplexer from behind the 4x4 Radio Bracket and slide the 15° Angle Tabs into the slots on the bracket.



b. For other antenna configurations that require the airFiber NxN assembly to be mounted to a pole, the airFiber NxN Multiplexer must be installed vertically. Insert the airFiber NxN Multiplexer from behind the 4x4 Radio Bracket and slide the Vertical Tabs into the slots on the bracket.



3. Secure the airFiber NxN Multiplexer to the 4x4 Radio Bracket using two M4x12 Screws.



- Note: Ensure the airFiber 5X radios are preconfigured and the ground wires are installed as outlined in the radio's Quick Start Guide before mounting the radios.
- 4. Mount the airFiber 5X radios to the 4x4 Radio Bracket:
 - a. Align the mounting tabs on the back of the radio with the mounting bracket.
 - b. Slide the radio down to lock it into place.



- 5. Mount the airFiber 5X radios to the 8x8 Radio Bracket:
 - a. Align the mounting tabs on the back of the radio with the mounting bracket.
 - b. Slide the radio down to lock it into place.



 Connect the RF Cables to the airFiber 5X radios. Connect each RF Cable pair to the corresponding RF connection chain on each radio. For example, connect cable A0 to Chain 0, and cable A1 to Chain 1.



- Attach the airFiber NxN assembly to the airFiber X or RocketDish antenna:
 - a. Align the mounting tabs on the back of the *airFiber NxN Multiplexer* with the mounting bracket.
 - b. Slide the $\it airFiber\,NxN\,Multiplexer\,down$ to lock it into place on the bracket.



Note: The airFiber NxN assembly may be pole-mounted if it cannot be attached to the antenna. See the Pole-Mounting section for details. Connect the RF cables from the antenna to the RF connectors on the airFiber NxN Multiplexer. Connect +45° to Chain 0 and -45° to Chain 1.



- 9. Attach the GPS antennas to each of the airFiber 5X radios.
- 10. Mount the GPS antennas in a location that has a clear view of the sky, and is above and as far away from the radios as possible.





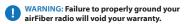




- 11. Attach the Protective Shrouds:
 - a. Insert the *Protective Shroud's* attachment tab between the airFiber 5X radio and the *4x4 Radio Bracket*.
 - b. Push the *Protective Shroud* down until the attachment tab locks into place.



12. Secure the grounding wire from each radio to a grounded mast, pole, tower, or grounding bar.



Note: The ground wire should be as short as possible and no longer than one meter in length.

Pole-Mounting

- Ensure the airFiber NxN Multiplexer is installed vertically in the 4x4 Radio Bracket.
- Mount the airFiber NxN assembly to the pole using two metal straps (not included):
 - Insert a metal strap through each mounting bracket on the back of the airFiber NxN Multiplexer and 4x4 Radio Bracket.
 - b. Secure both staps around the pole.



 Connect the RF cables from the antenna to the RF connectors on the airFiber NxN Multiplexer. Connect +45° to Chain 0 and -45° to Chain 1.

Specifications

AF-MPx4	
Dimensions	197.5 x 240.9 x 103.2 mm (7.78 x 9.48 x 4.06")
Weight	0.4 kg (0.8 lb)
RF Connectors	(2) RP-SMA Weatherproof (CH0, CH1) (4) RP-SMA Weatherproof (A0, A1, B0, B1)
Cable Loss	4.1 dB
Supported airFiber X Radio	AF-5X
Multiplex MIMO	2 x (2x2)
Mounting	airFiber X/Rocket Mount Compatible

AF-MPx8	
Dimensions	210.5 x 240.9 x 109 mm (8.29 x 9.48 x 4.29")
Weight	0.45 kg (1.0 lb)
RF Connectors	(2) RP-SMA Weatherproof (CH0, CH1) (8) RP-SMA Weatherproof (A0, A1, B0, B1, C0, C1, D0, D1)
Cable Loss	7.2 dB
Supported airFiber X Radio	AF-5X
Multiplex MIMO	4 x (2x2)
Mounting	airFiber X/Rocket Mount Compatible

Limited Warranty

UBIQUITI NETWORKS, Inc ("UBIQUITI NETWORKS") warrants that the product(s) furnished hereunder (the "Product(s)") shall be free from defects in material and workmanship for a period of one (1) year from the date of shipment by UBIQUITI NETWORKS under normal use and operation. UBIQUITI NETWORKS' sole and exclusive obligation and liability under the foregoing warranty shall be for UBIQUITI NETWORKS, at its discretion, to repair or replace any Product that fails to conform to the above warranty during the above warranty period. The expense of removal and reinstallation of any Product is not included in this warranty. The warranty period of any repaired or replaced Product shall not extend beyond its original term.

Warranty Conditions The above warranty does not apply if the Product:

- has been modified and/or altered, or an addition made thereto, except by Ubiquiti Networks, or Ubiquiti Networks' authorized representatives, or as approved by Ubiquiti Networks in writing;
- (II) has been painted, rebranded or physically modified in any way;
- (III) has been damaged due to errors or defects in cabling;
- (IV) has been subjected to misuse, abuse, negligence, abnormal physical, electromagnetic or electrical stress, including lightning strikes, or accident;
- (V) has been damaged or impaired as a result of using third party firmware:
- (VI) has no original Ubiquiti MAC label, or is missing any other original Ubiquiti label(s); or
- (VII) has not been received by Ubiquiti within 30 days of issuance of the RMA.

In addition, the above warranty shall apply only if the product has been properly installed and used at all times in accordance, and in all material respects, with the applicable Product documentation; all Ethernet cabling runs use CATS (or above), and for outdoor installations, shielded Ethernet cabling is used, and for indoor installations, indoor cabling requirements are followed.

Returns

No Products will be accepted for replacement or repair without obtaining a Return Materials Authorization (RMA) number from UBIQUITI NETWORKS during the warranty period, and the Products being received at UBIQUITI NETWORKS' facility freight prepaid in accordance with the RMA process of UBIQUITI NETWORKS. Products returned without an RMA number will not be processed and will be returned freight collect or subject to disposal. Information on the RMA process and obtaining an RMA number can be found at: www.ubnt.com/support/warranty.

Disclaimer

EXCEPT FOR ANY EXPRESS WARRANTIES PROVIDED HEREIN, UBIQUITI NETWORKS, ITS AFFILIATES, AND ITS AND THEIR THIRD PARTY DATA, SERVICE, SOFTWARE AND HARDWARE PROVIDERS HEREBY DISCLAIM AND MAKE NO OTHER REPRESENTATION OR WARRANTY OF ANY KIND, EXPRESS, IMPLEO OR STATUTORY, INCLUDING, BUT NOT LIMITED TO, REPRESENTATIONS, GUARANTEES, OR WARRANTIES OF MERCHANTABILITY, ACCURACY, QUALITY OF SERVICE OR RESULTS, AVAILABILITY, SATISFACTORY QUALITY, LACK OF WINDSES, QUIET END/OWNENT, FITNESS FOR A PARTICULAR PURPOSE AND NON-INFRINGEMENT AND ANY WARRANTIES ARISING FROM ANY COURSE OF DEALING, USAGE OR TRADE PRACTICE IN CONNECTION WITH SUCH PRODUCTS AND SERVICES.

BUYER ACKNOWLEDGES THAT NEITHER UBIOUITI NETWORKS NOR ITS THIRD PARTY PROVIDERS CONTROL BUYER'S EQUIPMENT OR THE TRANSFER OF DATA OVER COMMUNICATIONS FACILITIES, INCLUDING THE INTERNET, AND THAT THE PRODUCTS AND SERVICES MAY BE SUBJECT TO LIMITATIONS, INTERRUPTIONS, DELAYS, CANCELLATIONS AND OTHER PROBLEMS INHERENT IN THE USE OF COMMUNICATIONS FACILITIES, UBIOUITI NETWORKS, ITS AFFILIATES AND ITS AND THEIR THIRD PARTY PROVIDERS ARE NOT RESPONSIBLE FOR ANY INTERRUPTIONS. DELAYS, CANCELLATIONS, DELIVERY FAILURES, DATA LOSS, CONTENT CORRUPTION, PACKET LOSS, OR OTHER DAMAGE RESULTING FROM ANY OF THE FOREGOING, In addition, UBIOUITI NETWORKS does not warrant that the operation of the Products will be error-free or that operation will be uninterrupted. In no event shall UBIOUITI NETWORKS be responsible for damages or claims of any nature or description relating to system performance, including coverage, buyer's selection of products (including the Products) for buyer's application and/or failure of products (including the Products) to meet government or regulatory requirements.

Limitation of Liability

EXCEPT TO THE EXTENT PROHIBITED BY LOCAL LAW, IN NO EVENT WILL UBIQUITI OR ITS SUBSIDIARIES, AFFILIATES OR SUPPLIERS BE LIABLE FOR DIRECT, SPECIAL, INCIDENTAL, CONSEQUENTIAL OR OTHER DAMAGES (INCLUDING LOST PROFIT, LOST DATA, OR DOWNTIME COSTS), ARISING OUT OF THE USE, INABILITY TO USE, OR THE RESULTS OF USE OF THE PRODUCT, WHETHER BASED IN WARRANTY, CONTRACT, TORT OR OTHER LEGAL THEORY, AND WHETHER OR NOT ADVISED OF THE POSSIBILITY OF SUCH DAMAGES.

Note

Some countries, states and provinces do not allow exclusions of implied warranties or conditions, so the above exclusion may not apply to you. You may have other rights that vary from country to country, state to state, or province to province. Some countries, states and provinces do not allow the exclusion or limitation of liability for incidental or consequential damages, so the above limitation may not apply to you. EXCEPT TO THE EXTENT ALLOWED BY LOCAL LAW, THESE WARRANTY TERMS DO NOT EXCLUDE, RESTRICT OR MODIFY, AND ARE IN ADDITION TO, THE MANDATORY STATUTORY RIGHTS APPLICABLE TO THE LICENSE OF ANY SOFTWARE (EMBEDDED IN THE PRODUCT) TO YOU. The United Nations Convention on Contracts for the International Sale of Goods shall not apply to any transactions regarding the sale of the Products.

Declaration of Conformity

[Czech]

[German]

Česky UBIQUITI NETWORKS tímto prohlašuje, že toto UBIQUITI

NETWORKS zařízení, je ve shod se základními požadavky a dalšími

příslušnými ustanoveními směrnice 1999/5/ES.

Danisk Hermed, UBIQUITI NETWORKS, erklærer at denne UBIQUITI

[Danish] NETWORKS enhed, er i overensstemmelse med de væsentlige krav

og øyrige relevante kray i direktiv 1999/5/EF.

Nederlands Hierbij verklaart UBIQUITI NETWORKS, dat deze UBIQUITI

[Dutch] NETWORKS apparaat, in overeenstemming is met de essentiële eisen en de andere relevante bepalingen van richtlijn 1999/5/EC.

English Hereby, UBIQUITI NETWORKS, declares that this UBIQUITI
NETWORKS device, is in compliance with the essential requirements

and other relevant provisions of Directive 1999/5/EC.

Eesti Käesolevaga UBIQUITI NETWORKS kinnitab, et antud UBIQUITI
[Estonian] NETWORKS seade, on vastavus olulistele nõuetele ja teistele

asjakohastele sätetele direktiivi 1999/5/EÜ.

Suomi Täten UBIQUITI NETWORKS vakuuttaa, että tämä UBIQUITI

[Finnish] NETWORKS laite, on yhdenmukainen olennaisten vaatimusten ja muiden sitä koskevien direktiivin 1999/5/EY.

Français Par la présente UBIQUITI NETWORKS déclare que l'appareil
[French] UBIQUITI NETWORKS, est conforme aux exigences essentielles et

Deutsch Hiermit erklärt UBIQUITI NETWORKS, dass sich dieses UBIQUITI

NETWORKS Gerät, in Übereinstimmung mit den grundlegenden Anforderungen und den anderen relevanten Vorschriften der Richtlinie 1999/5/EG befindet.

Ελληνική Δια του παρόντος, UBIQUITI NETWORKS, δηλώνει ότι αυτή η [Greek] συσκευή UBIQUITI NETWORKS, είναι σε συμμόρφωση με τις

βασικές απαιτήσεις και τις λοιπές σχετικές διατάξεις της οδηγίας 1995/5/ΕΚ.

aux autres dispositions pertinentes de la directive 1999/5/CE.

Magyar Ezennel UBIQUITI NETWORKS kijelenti, hogy ez a UBIQUITI

[Hungarian] NETWORKS készülék megfelel az alapvető követelményeknek és más vonatkozó 1999/5/EK irányelv rendelkezéseit.

Íslenska Hér, UBIQUITI NETWORKS, því yfir að þetta UBIQUITI NETWORKS [[celandic] tæki er í samræmi við grunnkröfur og önnur viðeigandi ákvæði

tæki er í samræmi við grunnkröfur og önnur viðeigandi ákvæði tilskipun 1999/5/EC.

.....

Italiano Con la presente, UBIQUITI NETWORKS, dichiara che questo dispositivo UBIQUITI NETWORKS, è conforme ai requisiti essenziali ed alle altre disposizioni pertinenti della direttiva 1999/5/CE.

Latviski Ar šo, UBIQUITI NETWORKS, deklarė, ka UBIQUITI NETWORKS ierīce, ir saskaņā ar būtiskajām prasībām un citiem attiecīgiem noteikumiem Dīrektīvā 1999/5/EK.

Lietuviškai UBIOUITI NETWORKS deklaruoja, kad šis UBIOUITI NETWORKS

Lietuviškai UBIQUITI NE I WORKS deklaruoja, kad sis UBIQUITI NE I WORKS [Lithuanian] irenginys atitinka esminius reikalavimus ir kitas 1999/5/EB Direktyvos nuostatas. Malti Hawnhekk, UBIOUITI NETWORKS, tiddikiara li dan il-mezz UBIOUITI NETWORKS huwa konformi mar-rekwiżiti essenziali u [Maltese]

dispozizzjonijiet rilevanti ohrajn ta 'Direttiva 1999/5/EC.

Norsk Herved UBIOUITI NETWORKS, erklærer at denne UBIOUITI [Norwegian]

NETWORKS enheten, er i samsvar med de grunnleggende kravene

og andre relevante bestemmelser i direktiv 1999/5/EF.

Slovensky Týmto UBIOUITI NETWORKS, prehlasuje, že toto UBIOUITI [Slovak] NETWORKS zariadenie, je v súlade so základnými požiadavkami a

ďalšími relevantnými ustanoveniami smernice 1999/5/ES. Svenska Härmed UBIOUITI NETWORKS, intygar att denna UBIOUITI

NETWORKS enhet är i överensstämmelse med de väsentliga [Swedish] egenskapskrav och övriga relevanta bestämmelser som framgår av

direktiv 1999/5/FG.

Español Por medio de la presente UBIOUITI NETWORKS declara que este dispositivo UBIOUITI NETWORKS, cumple con los requisitos [Spanish]

esenciales y cualesquiera otras disposiciones aplicables o exigibles

de la Directiva 1999/5/CF.

Polski Niniejszym, Ubiquiti Networks, oświadcza, że urządzenie UBIQUITI NETWORKS, iest zgodny z zasadniczymi wymaganiami oraz [Polish]

pozostałymi stosownymi postanowieniami Dyrektywy 1999/5/EC. Português UBIQUITI NETWORKS declara que este dispositivo UBIQUITI

[Portuguese] NETWORKS, está conforme com os requisitos essenciais e outras disposições da Directiva 1999/5/CE.

Română Prin prezenta, UBIOUITI NETWORKS declară că acest dispozitiv [Romanian] UBIOUITI NETWORKS este în conformitate cu cerintele esentiale si

alte prevederi relevante ale Directivei 1999/5/CE.

Online Resources

Support support.ubnt.com

Community community.ubnt.com

Downloads downloads.ubnt.com



www.ubnt.com

©2016 Ubiquiti Networks, Inc. All rights reserved. Ubiquiti, Ubiquiti Networks, the Ubiquiti U logo, the Ubiquiti beam logo, airFiber, airOS, Rocket, RocketDish, and TOUGHCable are trademarks or registered trademarks of Ubiquiti Networks, Inc. in the United States and in other countries. All other trademarks are the property of their respective owners.